### **D**ATASHEET



5 GHz, airMAX® Technology Solutions
Models: LBE-M5-23, LBE-5AC-23, LBE-5AC-16-120

Lightweight, Low-Cost Solution

Full Adjustment Flexibility

Quick Assembly and Installation



# **LiteBeam**

The LiteBeam™ is the latest evolution of a lightweight and compact, outdoor wireless broadband product from Ubiquiti Networks. Each of these models was designed to be an affordable cost/performance solution for long-distance, wireless broadband bridging. It operates in the worldwide, license-free 5 GHz frequency range with high-performance speeds.

The LiteBeam combines proprietary hardware and software technologies to deliver its breakthrough combination of throughput and range with cost-effective value.

The InnerFeed® technology (models LBE-M5-23 and LBE-5AC-23) integrates the entire radio system into the antenna feed, and our revolutionary airMAX TDMA protocol enhances network performance and scalability.

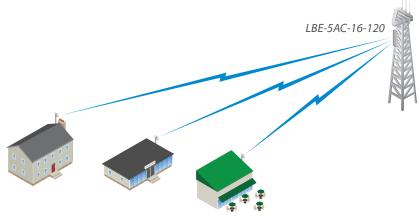
# Integrated airMAX Technology

Unlike standard Wi-Fi protocol, the exclusive Ubiquiti Networks® airMAX Time Division Multiple Access (TDMA) protocol allows each client to send and receive data using pre-designated time slots managed by an intelligent AP controller. This "time slot" method eliminates hidden node collisions and maximizes airtime efficiency.

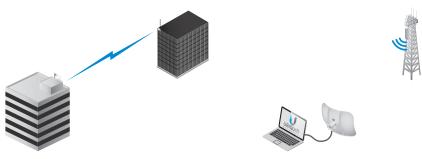
Compared to other systems in its class, the LiteBeam products deliver superior performance in reduced latency, throughput, and scalability.

- Intelligent QoS Priority is given to voice/video for seamless access.
- **Scalability** High capacity and scalability.
- Long Distance Capable of high-speed, 30+ km links.

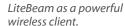
#### **Application Examples**

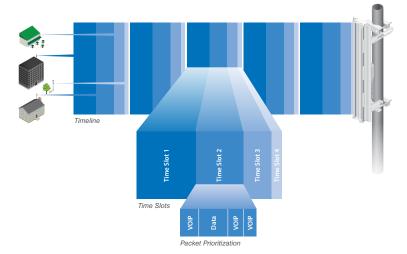


LiteBeam as a cost-effective WISP deployment in an airMAX ac Point-to-MultiPoint network.



A LiteBeam on each side of a Point-to-Point link to create a reliable wireless bridge.





Up to 100 airMAX stations can be connected to an airMAX Sector; four airMAX stations are shown to illustrate the general concept.

### **Hardware Overview**

#### **Full Adjustment Flexibility**


The LiteBeam features a unique ball joint mount that provides adjustment flexibility along three axes for versatile mounting options. The mounting system, coupled with the built-in bubble level, enables quick and easy alignment.



LBE-5AC-23

#### **Quick, Snap-and-Lock Assembly**

The all-new mechanical design makes assembling the LBE-M5-23 and LBE-5AC-23 – literally – a snap. No tools are required. Simply snap the feed, antenna panels, rear housing, and ball joint mount together for a secure, solid assembly.



LBE-M5-23

#### **Model Comparison**

	LBE-M5-23	LBE-5AC-23	LBE-5AC-16-120
Frequency Band	5 GHz	5 GHz	5 GHz
Antenna Gain	23 dBi	23 dBi	16 dBi
Antenna Type	1x1 SISO	2x2 MIMO	2x2 MIMO
Polarization	Vertical	Vertical + Horizontal	Vertical + Horizontal
airMAX ac		✓	✓
Gigabit Ethernet		✓	✓
Point-to-Point Functionality	✓	✓	✓
Point-to-MultiPoint Functionality			✓

#### **SISO Versus MIMO Functionality**





# **LiteBeam** ac



## **LBE-M5-23 Specifications**

Physical / Electrical / Environmental				
Dimensions (No Mount)	362 x 267 x 184 mm (14.25 x 10.51 x 7.24")			
Weight (No Mount)	750 g (24.11 oz)			
Mounting Kit	Pole Mounting Kit (Included)			
Max. Power Consumption	4W			
Power Supply	24V, 0.2A PoE Adapter (Included)			
Power Method	Passive PoE (Pairs 4, 5+; 7, 8 Return)			
Operating Temperature	-40 to 70° C (-40 to 158° F)			
Operating Humidity	5 to 95% Noncondensing			
Shock and Vibration	ETSI300-019-1.4			
ETSI Specification	EN 302 326 DN2			
ESD/EMP Protection	± 24 KV Contact / Air			

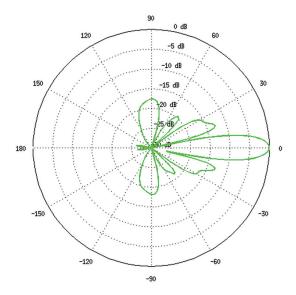
System Information		
Processor Specs	MIPS 74K	
Memory	64 MB	
Networking Interface	(1) 10/100 Ethernet Port	

	Regulatory / Compliance Information
Wireless Approvals	FCC, IC, CE
RoHS Compliance	Yes

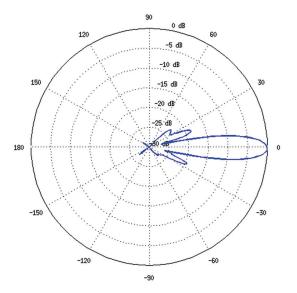
	Output Power: 25 dBm						
	TX Power Specifications			RX Power Specifications			
Modulation	Data Rate	Avg. TX	Tolerance	Modulation	Data Rate	Sensitivity	Tolerance
	MCS0	25 dBm	± 2 dB		MCS0	-97 dBm	± 2 dB
×	MCS1	25 dBm	± 2 dB	1n/airMAX	MCS1	-96 dBm	± 2 dB
MA	MCS2	25 dBm	± 2 dB		MCS2	-93 dBm	± 2 dB
n/airMAX	MCS3	24 dBm	± 2 dB		MCS3	-91 dBm	± 2 dB
11n	MCS4	23 dBm	± 2 dB		MCS4	-87 dBm	± 2 dB
802.1		802.1	MCS5	-84 dBm	± 2 dB		
× ×	MCS6	21 dBm	± 2 dB	8	MCS6	-78 dBm	± 2 dB
	MCS7	19 dBm	± 2 dB		MCS7	-75 dBm	± 2 dB

Antenna Information				
Operating Frequency	Worldwide: 5150 - 5875 MHz USA: 5725 - 5850 MHz			
Output Power	25 dBm			
Gain	23 dBi			
Max. VSWR	1.5:1			

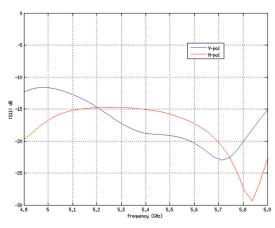
#### Vertical Azimuth



#### Vertical Elevation



#### Return Loss





## **LBE-5AC-23 Specifications**

Physical / Electrical / Environmental				
Dimensions (No Mount)	362 x 273 x 203 mm (14.25 x 10.75 x 7.99")			
Weight (No Mount)	907 g (2.00 lbs)			
Mounting Kit	Pole Mounting Kit (Included)			
Max. Power Consumption	7W			
Power Supply	24V, 0.3A Gigabit PoE Adapter (Included)			
Power Method	Passive PoE (Pairs 4, 5+; 7, 8 Return)			
Operating Temperature	-40 to 70° C (-40 to 158° F)			
Operating Humidity	5 to 95% Noncondensing			
Shock and Vibration	ETSI300-019-1.4			
ETSI Specification	EN 302 326 DN2			
ESD/EMP Protection	± 24 KV Contact / Air			

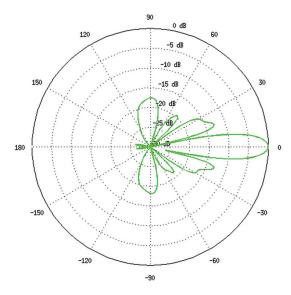
System Information		
Processor Specs	MIPS 74K	
Memory	64 MB	
Networking Interface	(1) 10/100/1000 Ethernet Port	

	Regulatory / Compliance Information
Wireless Approvals	FCC, IC, CE
RoHS Compliance	Yes

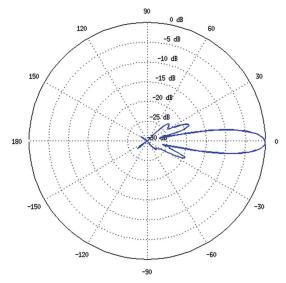
	Output Power: 25 dBm						
	TX Power S	pecifications		RX Power Specifications			
Modulation	Data Rate	Avg. TX	Tolerance	Modulation	Data Rate	Sensitivity	Tolerance
	1x BPSK (1/2)	25 dBm	± 2 dB		1x BPSK (½)	-96 dBm	± 2 dB
	2x QPSK (1/2)	25 dBm	± 2 dB	airMAX ac	2x QPSK (1/2)	-95 dBm	± 2 dB
	2x QPSK (¾)	25 dBm	± 2 dB		2x QPSK (¾)	-92 dBm	± 2 dB
a	4x 16QAM (½)	25 dBm	± 2 dB		4x 16QAM (½)	-90 dBm	± 2 dB
	4x 16QAM (¾)	25 dBm	± 2 dB		4x 16QAM (¾)	-86 dBm	± 2 dB
airMAX	6x 64QAM (¾)	25 dBm	± 2 dB		6x 64QAM (¾)	-83 dBm	± 2 dB
<u>a</u> .	6x 64QAM (¾) 24 dBm ± 2 dB	6x 64QAM (3/4)	-77 dBm	± 2 dB			
	6x 64QAM (5%)	23 dBm	± 2 dB		6x 64QAM (5%)	-74 dBm	± 2 dB
	8x 256QAM (¾)	21 dBm	± 2 dB		8x 256QAM (3/4)	-69 dBm	± 2 dB
	8x 256QAM (%)	21 dBm	± 2 dB		8x 256QAM (%)	-65 dBm	± 2 dB

Antenna Information				
Operating Frequency	Worldwide: 5150 - 5875 MHz USA: 5725 - 5850 MHz			
Output Power	25 dBm			
Gain	23 dBi			
Max. VSWR	1.5:1			

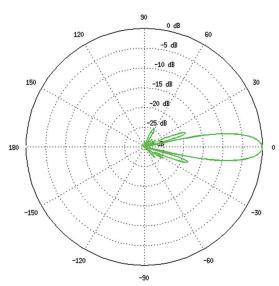
#### Vertical Azimuth



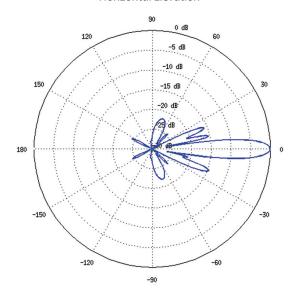
### Vertical Elevation



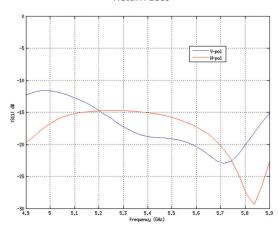
#### Horizontal Azimuth



Horizontal Elevation



#### Return Loss





## LBE-5AC-16-120 Specifications

Physical / Electrical / Environmental				
Dimensions (No Mount)	452.3 x 78.7 x 54.4 mm (17.81 x 3.10 x 2.14")			
Weight (No Mount)	420 g (14.82 oz)			
Mounting Kit	Pole Mounting Kit (Included)			
Max. Power Consumption	7W			
Power Supply	24V, 0.5A Gigabit PoE Adapter (Included)			
Power Method	Passive PoE (Pairs 4, 5+; 7, 8 Return)			
Operating Temperature	-40 to 70° C (-40 to 158° F)			
Operating Humidity	5 to 95% Noncondensing			
Shock and Vibration	ETSI300-019-1.4			
ETSI Specification	EN 302 326 DN2			
ESD/EMP Protection	± 24 KV Contact / Air			

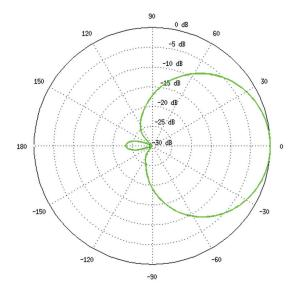
System Information					
Processor Specs	MIPS 74K				
Memory	64 MB				
Networking Interface	(1) 10/100/1000 Ethernet Port				

Regulatory / Compliance Information					
Wireless Approvals	FCC, IC, CE				
RoHS Compliance	Yes				

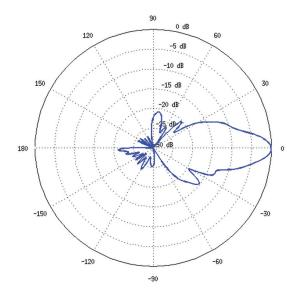
Output Power: 25 dBm								
TX Power Specifications			RX Power Specifications					
Modulation	Data Rate	Avg. TX	Tolerance	Modulation	Data Rate	Sensitivity	Tolerance	
airMAX ac	1x BPSK (1/2)	25 dBm	± 2 dB	airMAX ac	1x BPSK (1/2)	-96 dBm	± 2 dB	
	2x QPSK (1/2)	25 dBm	± 2 dB		2x QPSK (1/2)	-95 dBm	± 2 dB	
	2x QPSK (¾)	25 dBm	± 2 dB		2x QPSK (¾)	-92 dBm	± 2 dB	
	4x 16QAM (½)	25 dBm	± 2 dB		4x 16QAM (½)	-90 dBm	± 2 dB	
	4x 16QAM (3/4)	25 dBm	± 2 dB		4x 16QAM (¾)	-86 dBm	± 2 dB	
	6x 64QAM (¾)	25 dBm	± 2 dB		6x 64QAM (¾)	-83 dBm	± 2 dB	
	6x 64QAM (3/4)	24 dBm	± 2 dB		6x 64QAM (3/4)	-77 dBm	± 2 dB	
	6x 64QAM (5%)	23 dBm	± 2 dB		6x 64QAM (5%)	-74 dBm	± 2 dB	
	8x 256QAM (¾)	21 dBm	± 2 dB		8x 256QAM (¾)	-69 dBm	± 2 dB	
	8x 256QAM (5%)	21 dBm	± 2 dB		8x 256QAM (%)	-65 dBm	± 2 dB	

Antenna Information					
Operating Frequency	Worldwide: 5150 - 5875 MHz USA: 5725 - 5850 MHz				
Output Power	25 dBm				
Gain	16 dBi				
Max. VSWR	1.5:1				

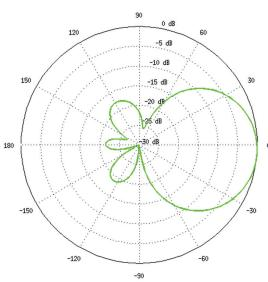
#### Vertical Azimuth



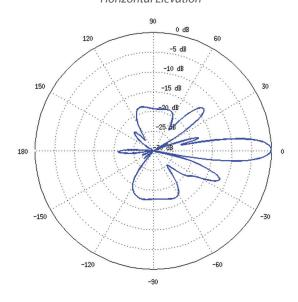
#### Vertical Elevation



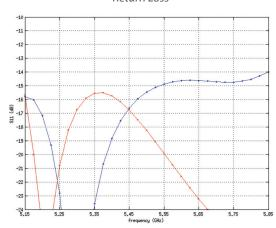
#### Horizontal Azimuth



#### Horizontal Elevation



#### Return Loss





Specifications are subject to change. Ubiquiti products are sold with a limited warranty described at: www.ubnt.com/support/warranty @2016 Ubiquiti Networks, Inc. All rights reserved. Ubiquiti, Ubiquiti Networks, the Ubiquiti U logo, the Ubiquiti beam logo, airMAX, airOS, InnerFeed, and LiteBeam are trademarks or registered trademarks of Ubiquiti Networks, Inc. in the United States and in other countries. All other trademarks are the property of their respective owners.

